

TN24 GAS STOVE



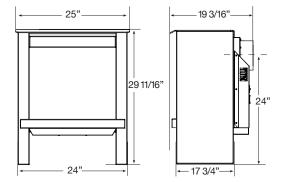
TN24 GAS STOVE

With clean lines and a minimal profile, the TN24 gas stove provides high efficiency heating performance for small to medium sized spaces. The generously appointed window of glass offers a full view of rich flames over stacked logs across the backdrop of lustrous enamel interior panels.

BTU Input NG	24,000 BTU high 13,500 BTU low
BTU Input LP	24,000 BTU high 12,000 BTU low

P.4 Efficiency NG 74.4%
P.4 Efficiency LP 74.4%
AFUE NG 75.9%
AFUE LP 75.9%
Glass Size 340 sq.in.

UNIT DIMENSIONS



STANDARD FEATURES

Natural gas or liquid propane
Direct vent technology
SIT Pro Flame 2 valve
Pro Flame remote control
Integrated micro-mesh safety screen
Rich, full flames

High-efficiency heat exchanger with aluminum fins Leveling legs

Rear vent capable

Minimal vertical venting

Mobile home approved

Floor illumination

Black porcelain interior panels

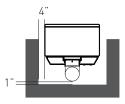
Stacked mature-fire logset

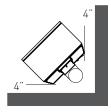
Preassembled for quick and easy installation

2 x 80 cfm blowers

MINIMUM CLEARANCES TO COMBUSTIBLES

Vertical Connector

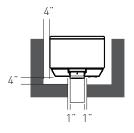


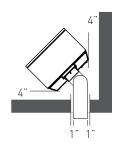


Straight/Alcove

Corner

Horizontal Connector





Minimum Clearance from top of Stove to Ceiling = 18 in.



When designing any heat source, safety is always at the forefront. With today's advanced technologies and materials, there's no need to compromise aesthetics for safety; the TN24 comes standard with an integrated micromesh safety screen for a virtually invisible safety barrier and a clear, unobstructed view of the flame.



PROA.TNGFS 06/17/30M - Printed in Canada